

Anymir Orellana, EdD

Orellana@nova.edu

Abraham S. Fischler College of Education and School of Criminal Justice NOVA SOUTHEASTERN UNIVERSITY



Interactive Videos: What are they and how can I make one?

NSU's Teaching & Learning Conference, "Connect, Engage, Inspire"

November 2–3, 2022 (Virtual Event)

Agenda

- 1. About interactive videos
- 2. Examples
- 3. Kaltura (SharkMedia) interactive video and editing tools
- 4. Kaltura Interactive video paths: Process and product
- 5. Best practices and takeaways
- 6. Demonstration/discussion

Goals

Identify

key features in interactive videos

Discuss

• factors to consider when creating interactive videos

List

• main Kaltura features to create interactive videos

Discuss

• ideas, opportunities, and challenges for interactive videos for learning

Engaging learners with video



Teacher guides, learner watches/pauses/plays, learner engages



Learner interacts/engages while watching



Learner produces/creates

MOTION: The power of video



Interactive Video



Requires the viewer to interact with the content



Includes clickable elements that prompt the viewer to act while watching

Basic features used to create interactive videos

Hotspots

Clickable areas in the video

Overlays

• Pop-ups that appear when a hotspot is clicked on

Quizzes

• Prompts the viewer to answer questions

Branching

- Gives the viewer the option to control the narrative by choosing the next scene
- Provides the audience with a more personalized viewing experience

360 viewing

- Provides the viewer with a more immersive experience
- Viewer can change the angle to any position that they prefer

Interactive video strategies

Gamification

Real-life scenario-based learning

Microlearning

Story-based learning where learners explore/drive the plot

Decision-making through assessments and branching scenarios

Immersive experience (AR and VR)

Interactive Videos: Key aspects to consider



Purpose

for engagement or reinforcement higher-level thinking



Quality

content to arouse curiosity
well-planned production
motion and audio



Goals and objectives

clear achieve the purpose

Interactive Video: Example



Interactive Video Example: Recruiting for Deloitte

https://corp.kaltura.com/video_resource
/interactive-video-example-recruiting-fordeloitte/



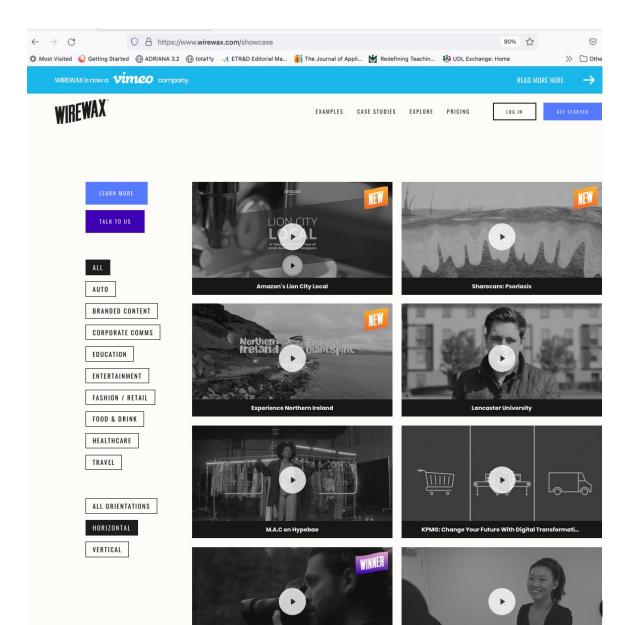
Interactive Video: Examples

https://www.wirewax.com/showcase/

https://www.wirewax.com/case-studies/

WIREWAX is now a vimeo company.





Interactive Video: 360-video Examples

https://www.with.in/

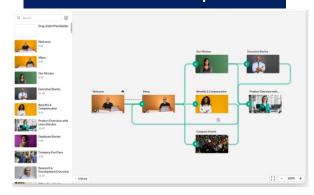
https://www.with.in/watch/the
-displaced



Interactive Video and Editing Tools



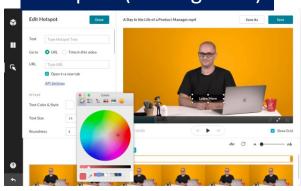
Interactive video paths



Video quizzes



Hotspots (coming soon)



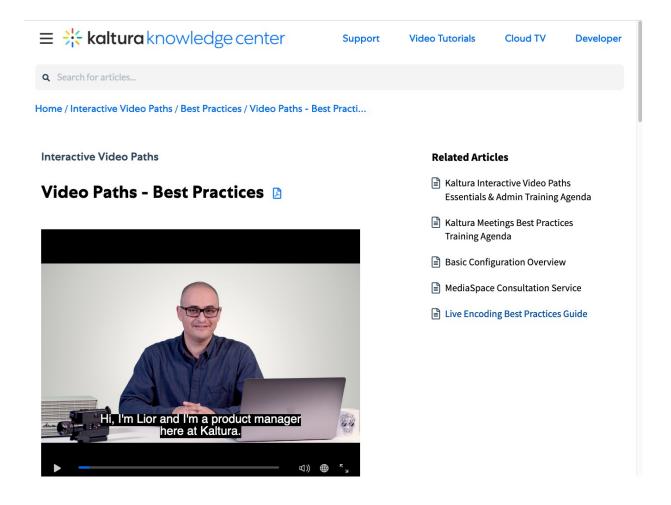
360 Video



Chapters

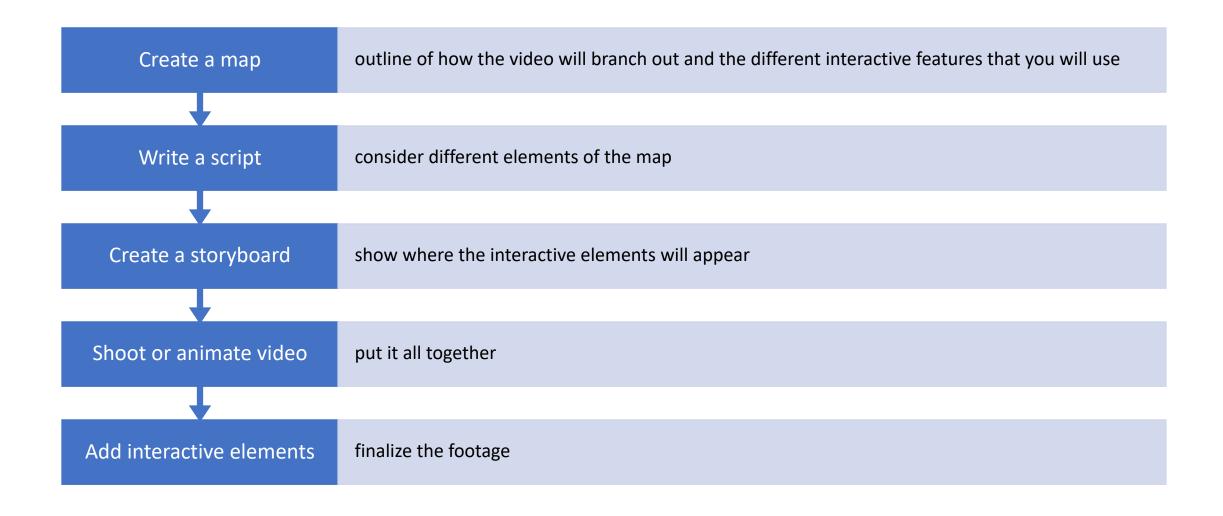


Interactive Video Paths - Best Practices



https://knowledge.kaltura.com/help/interactive-video-paths-best-practices

Basic process



Simple Examples to Showcase Differences

Always think which option is best for the purpose. In this case, the linear video is probably the way to go

Linear Video



https://sharkmedia.nova.edu/ media/Orellana+introduction+ %28original%29/1_gnji30zh

Video with Chapters



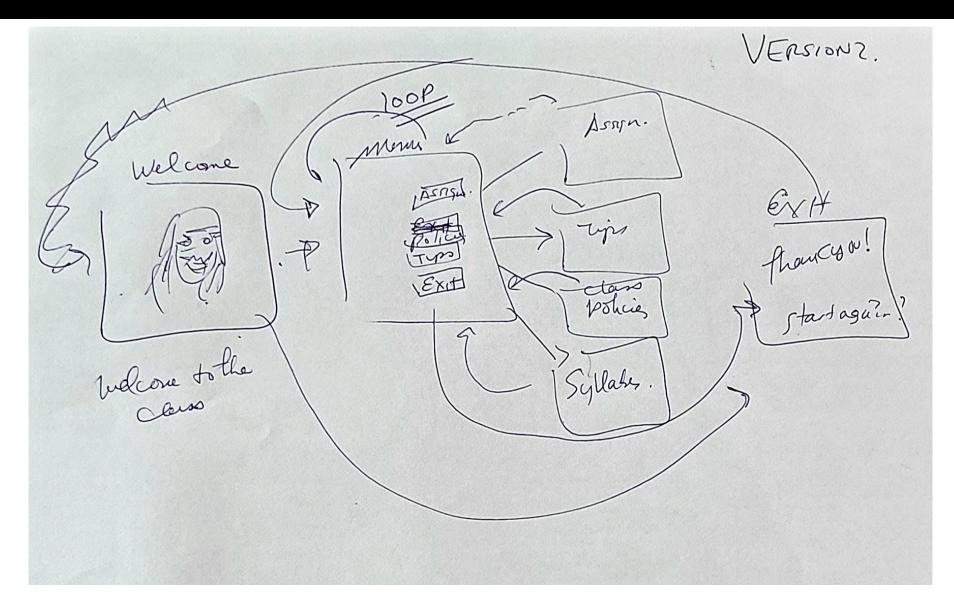
https://sharkmedia.nova.e du/media/Orellana+introd uction+%28chapter%29/1 g9fe2h5i

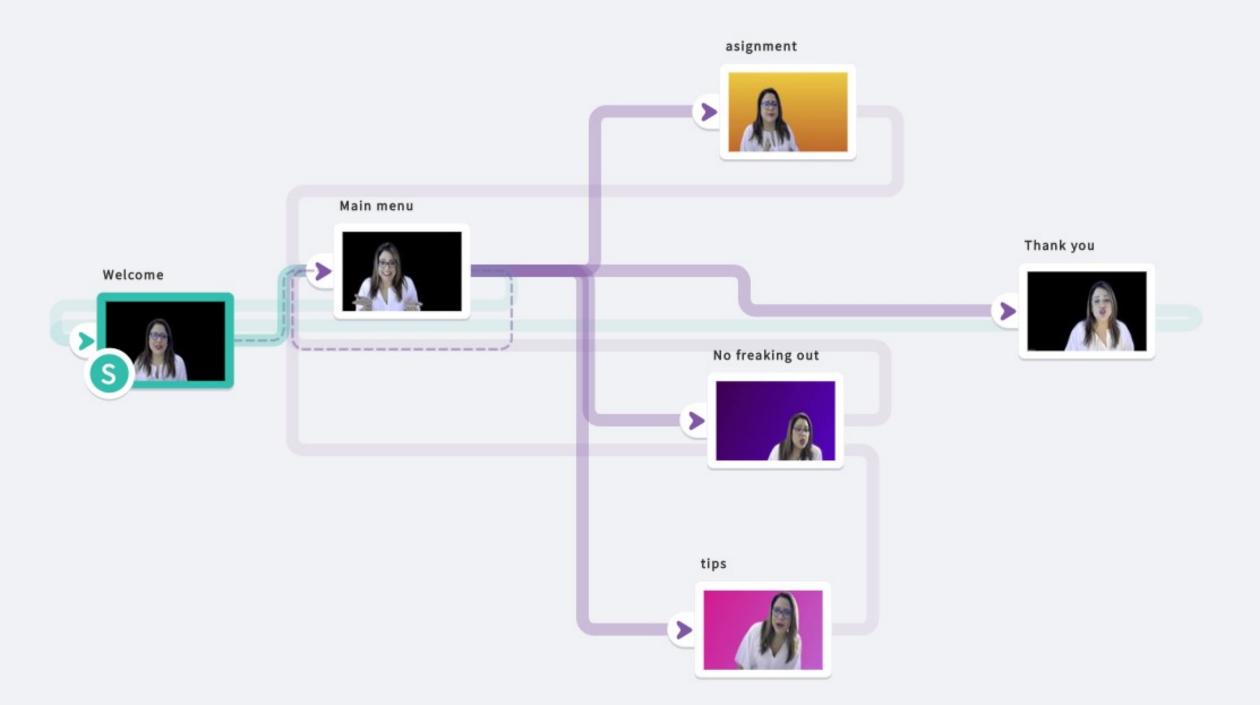
Interactive Video Paths



https://sharkmedia.nova.ed u/media/Dr.+Orellana%27s+I nteractive++introduction+/1 vplwmxjp

Interactive Video Paths: My Map/Storyboard





Takeaways



Learner engagement can increase with interactive activities, such as as interactive videos



Interactive videos should take advantage of the power of motion media combined with audio



A clear purpose for integrating interactive videos is needed: Don't do it just because you can



First think of the goal and then see if an interactive video is a solution... not backwards



Kaltura's interactive video tools are relatively easy (the key is video planning, production, and editing)

Takeaways



Good video production skills (planning/storyboarding, shooting and editing video) are needed



Before shooting video: Take time to carefully plan the story, flow, and interactivity of the video



Use proper tools: lights, camera, video and audio editor



Caption each video clip BEFORE creating with interactive video path

https://sharkmedia.nova.edu/media/Creating+Engaging+Video+Paths+in+Shark+Media+Workshop+10-27-2022/1 urbunr3u



Interactive Video and Editing Tools 🔆 kaltura

- Interactive video paths
 - https://corp.kaltura.com/video-content-management-system/kaltura-interactive-video-paths/
 - https://knowledge.kaltura.com/help/interactive-video-paths
 - https://knowledge.kaltura.com/help/interactive-video-paths-best-practices
- Video quizzes

 https://corp.kaltura.com/video-content-management-system/interactive-video-quizzes/
- Chapters https://knowledge.kaltura.com/help/manage-chapters-and-slides
- Hotspots (available soon) https://corp.kaltura.com/blog/adding-hotspots-to-your-video/
- 360 Video https://knowledge.kaltura.com/help/i-am-looking-at-a-360-video-and-i-cannot-interact-with-it-why

Other sources

- Instructional Design: 7 Branching Scenario Tips https://youtu.be/qVHMvA5dqt8
- What is Interactive Video? (Best Examples and Software) https://www.youtube.com/watch?v=Xps62bwtXd0
- How to Increase ENGAGEMENT in eLearning Scenarios https://youtu.be/tUZk5miihCY
- How to Create Amazing Interactive Videos (Plus Top Interactive Video Platforms)

https://www.youtube.com/watch?v=QkGI4OHSjA0

- What is an interactive video platform and how do they work? https://www.vudoo.com/blog/what-is-an-interactive-video-platform
- How to make an interactive video on Vimeo. https://vimeo.com/blog/post/how-to-make-interactive-video/
- Interactive Video-based Learning Strategy and Learning Effectiveness https://blog.originlearning.com/effective-implementation-of-interactive-video-based-learning/